LITERACY-AT-HOME

MAKE LITERACY PART OF YOUR EVERYDAY ACTIVITIES!



Read together

Talk together

Write together

Draw together

READING ALOUD TO YOUR CHILD

What are the benefits?


- Develop your child's interest in reading
- Making reading a joyful event
- Expands your child's imagination
- Helps develop vocabulary
- Helps to make sense of the world



What type of books?

- **o Story books**
- Picture books
- o Board books
- \circ **Fiction**
- Non-fiction
- Wordless books
- Magazines
- o Joke books
- Fairy tales
- Nursery rhymes

All books are all beneficial!



After the day is over...

Talk with your child about their day:



All of these questions are opportunities for your child to answer with more than one word.



When out in the public point out the names of:

- ≻ stores
- > gas stations
- \succ restaurants
- ➤ schools

Notice traffic signs and talk about what the signs mean

Play "I spy" to model language and descriptive words.

I spy with my little eye... something beginning with

2

Play Rhythm and Rhyme Games

- For younger children use simple words such as "cat" and "bat"
- Listen to and sing along to rhyming songs, read rhyming stories and create your own silly rhymes!



Go Shopping Together

Before you go shopping:
≻Make a grocery list
≻Have your child draw a picture of each item

While you are shopping:

- >Read the list out loud
- Have your child find the item by the picture they drew
- >When the item has been found, put a checkmark!

Read books with your child about a topic that interests them.

- Expand on their interest by: watching a movie related to the topic
- > check online websites for more information.

Encourage your child to talk
about what he/she:
> sees,
> hears and
> learns about the topic

When cooking, read the instructions on the package together and do them one at a time. Expand on what your child says:

Child: I like dogs.

You: I like dogs because they are soft and like to cuddle.

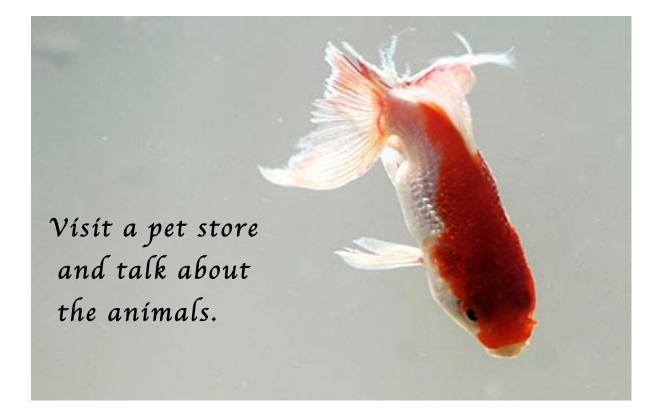




- Let your child pretend to write a note, story or letter.
- Have your child draw a picture and ask him/her to tell you about what they drew. Print the story as your child tells it.



• Go to the Public Library and borrow/read books together.





Go for a walk outdoors in all seasons and describe the environment.



Ríde a cíty bus together.

Play Together:

Visit The Hub





Visit <u>www.sd59.bc.ca</u> for a monthly calendar of the Children First Indoor Playground. Search early learning programs and events on-line at:

- >School District 59
- South Peace Success By 6
- > South Peace Children First
- > Dawson Creek Public Library

South Peace Child Care Resource and Referral





Create arts and crafts together using recycled items from home and cheap supplies from dollar stores.



Make music together by banging on the pots and pans.



No Cook Playdough Recipe

1 cup of flour

1 cup of boiling water


2 tablespoons of cream of tartar

a half cup of salt

1 tablespoon of oil

Directions: Simply mix all the ingredients together! Be careful, as it can be quite hot.

Supporting families in making literacy an everyday part of their lives:





South Peace Building Learning Together Society

